THE ECOLOGY OF DUTAPHRYNUS IN IPB

Report submitted to: Department of Agriculture and Fisheries State of Queensland, 203 Tor Street, Toowoomba Queensland 4350 Australia

Prepared by

Mirza D. Kusrini



MEI 2023



THE ECOLOGY OF DUTAPHRYNUS IN IPB

Report submitted to:

Department of Agriculture and Fisheries State of Queensland, 203 Tor Street, Toowoomba Queensland 4350 Australia

Prepared by

Mirza D. Kusrini

MEI 2023

ACKNOWLEDGMENTS

The management of IPB University Darmaga campus (Bogor, Indonesia) have given permission to work within the campus areas. We thank the Dean and staff of Faculty of Forestry & Environment, IPB University for their kindly assistance.

The Department of Agriculture and Fisheries (DAF), of the state of Queensland provided funds to carry out this project, which otherwise would not be possible. Lin Schwarzkopf lab's members (Jaimie Hopkins and Sheryn Brodie) provided assistance with the bioacoustics study. In addition, Muhajir from IPB University helped with bioacoustics. Funding was provided *via* a collaborative agreement between DAF and IPB University agreed at 28 January 2021, with James Cook University.

PROJECT FACT SHEET

Project Name

Development of surveillance tools for the Asian black-spined toad (Duttaphyrnus melanostictus)

Country

Indonesia

Project Leader

Dr. Mirza D. Kusrini, MSi Email: mirza_kusrini@yahoo.com

Collaborator:

Prof. Dr. Lin Schwarzkopf James Cook University

Project Team

Research Assistants

Yusratul Aini, S.Hut, M.Si. Ramdani Manurung, S.Hut Alienda Fauzia, S.Hut Risqinanti Loise L. Loar

Project Duration

28 January 2021 - 30 April 2023

Funding Agency

Department of Agriculture and Fisheries, State of Queensland, Australia

Collaborating Institutions

Institut Pertanian Bogor (IPB University) Fakultas Kehutanan & Lingkungan Departemen Konservasi Sumberdaya Hutan & Ekowisata INDONESIA

James Cook University Townsville QLD 4811 Australia

I. Introduction

Invasive amphibian often outcompete native organisms, disrupt natural habitats, and can lead to the extinction of native species ((Measey et al. 2016, Falaschi et al. 2020). Controlling invasive species is crucial for maintaining the balance and integrity of ecosystems worldwide. To control invasive species there are several methods and strategies employed in invasive species control, depending on the specific circumstances and characteristics of the invasive species. Here are some commonly used approaches, i.e. prevention, early detection and rapid response, mechanical methods (physically removing invasive species), chemical control and biological control (Louette 2012, Falaschi et al. 2020).

Successful invasive species control requires collaboration and coordination among various stakeholders, including government agencies, conservation organizations, researchers, landowners, and the public. It is crucial to develop comprehensive management plans, establish monitoring systems, and allocate adequate resources to address the challenges posed by invasive species. To prevent the spread of invasive species, eradication of invasive population need to be implemented. To capture invasive amphibian species, various attempts were made to capture (Snow and Witmer 2010) and also using lure by using calls i.e. the cane toad in Australia (Schwarzkopf and Alford 2007, Muller and Schwarzkopf 2017).

The Asian black-spined toad (ABST, *Duttaphrynus melanostictus*) is a medium sized toad, with a broad distribution across Asia (IUCN Red list 2023). It is recorded as one of the invasive frog by the Global Invasive Species Database (GISD 2023) and arrived mostly by human intervention, i.e. in Timor Leste (Trainor 2009), Madagascar (Moore et al. 2015, Vences et al. 2017, Licata et al. 2019), and eastern part of Indonesia (Reilly et al. 2017). It is also reported outside its range in Abu Dhabi (Soorae 2020).

Although there is no current population of ABST in Australia, however it is predicted that much of northern and eastern Australia is suitable for establishment of ABST, including areas outside of the predicted range of cane toads (Mo 2017, Tingley et al. 2018). The establishment of ABST populations in a number of locations outside its native range in Asia, has caused significant economic and environmental impacts (Measey et al. 2016, Wogan et al. 2016, Licata et al. 2019, Pettit et al. 2021).

This project seeks to determine if an audio lure will work for ABST in part of their native range and, if so, to optimize the lure for use in a trap for maximum capture of female ABST. This will be done in the first instance using the methodologies developed by Muller and Schwarzkopf (2017) for cane toads, and adapting the 'Toadinator' trap developed for cane toads. Result of the first phase showed that toadinator trap did not work well to capture ABST, thus in this second part of report we focus using audio lure experiment without toadinator. Research was conducted in Bogor, Indonesia which has natural population of ABST. The objective of the research is to determine if ABST audio calls are effective lures for ABST.

II. Experiment methodology

The research was conducted at the Darmaga Campus of IPB, Bogor Regency, West Java over an area of ±267 ha. The IPB University Darmaga Campus is one of five campus locations of IPB University. It is located 12 Km west of Bogor City ($6^{\circ}32'41'' - 6^{\circ}33'58''S$, $106^{\circ}42'47'' 106^{\circ}44'07$ E), between 145 – 195 m above sea level. The area is located between the tributaries of Cisadane River, i.e. Ciapus River and Cihideung River, such that it is bordered by two rivers in the north and west, while in the south it is bordered by a provincial road, and in the east it is bordered by a settlement. Bogor is famous as rainy city, with high precipitation that can reach over 4000 mm per year, and experiences nine rainy months per year.

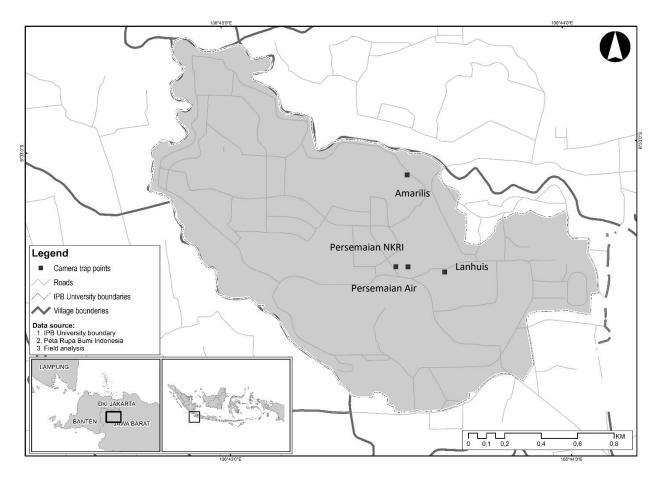


Figure 1. Map of campus IPB University in Darmaga, Bogor, Indonesia and location of 4 ponds used for callback experiment

The university campus was established in 1963 and was previously covered by a rubber plantation, and patches of forest-species tree plantations; however, rapid development that started in the late 1980s and early 1990s to facilitate academic processes has converted the

area to more buildings and other infrastructure. Some forested areas were also converted into an educational agricultural farm (i.e., an experimental field) and other facilities. Settlements around the campus to facilitate off-campus student housings have also been growing fast, making the area more and more similar to urban areas. Based on previous research, we selected 4 man-made ponds in campus which is the main habitat of ABST (Figure 2). The pond forms were irregular; diameter range between 0.5 m diameter (landhuis) to 3 meter (Persemaian NKRI). The ponds were made from clay (landhuis) or cement (Persemaian Air Mancur, Persemaian NKRI and Amarilis). In October 2022, the "Persemaian NKRI" pond were renovated and the base were changed from cement to ceramics. No toads were present afterwards and we disbanded the area. In January 2023 the pond of "Lanhuis" was also demolished by the management for a new look of landscaping.




Figure 2. From top left clockwise: the pond in Amarilis, persemaian NKRI, persemaian air mancur and Landhuis

We used recordings of advertisement call from *D. melanostictus* in the field as sound lure with two frequency, high frequency (1650-1700 Hz), and low frequency (1200-1250 Hz). Callback were played repeatedly for the duration of 18:00-06.00 without any traps from August 2022 to end of February 2023 (seven months) totaling 557 record day (Table 2.1). Every other day sound was switch off and in the next day were change either in high frequency or low frequency. Sound lure were powered with powerbank battery ACMIC PowerSlim 1000 mAh.

Month	Amarilis	Lanhuis	Persemaian Air	Persmaian
			Mancur	NKRI
August 22	15	29	28	28
September 22	21	20	25	21
October 22	30	28	29	
November 22	27	27	28	
December 22	30	30	31	
January 23	28	3	29	
February 23	25		25	

Table 1. Number of record days in each ponds from August 2022 – February 2023



PERSEMAIAN AIR MANCUR



PERSEMAIAN KOLAM NKRI



Figure 2. Set up of camera traps from top left clockwise: the pond in Lanhuis, Amarilis, persemaian NKRI, and persemaian air mancur

Trap/lure were set near water source (around 1 m from water source) or if possible in pond. Two camera trap (Bushnell Trophy Cam HD 20 MP 119876 and Bushnell Natureview Cams 12 MP 119739) were deployed in each trap. One camera was set in time-lapse mode taking one picture per minute for 12 hours on each night (from 1800 h to 0600 h (Figure 3). Another were set up using in hybrid mode to collect both images and videos using a medium-level motion sensor with three shots per detection. The duration of video settings were 15 seconds per minute per motion detected by the sensor. Cameras were operated with 12 batteries and equipped with 32 gigabyte SD cards to store images. The SD cards will be removed after 4 days of operation, to investigate whether the lure attracted toads, and to quantify the success rate of the Toadinator traps.

Camera traps results were put in data sheets for every 5 minutes. Since we were unable to identified individual toads, we did not add the total toads recorded in one record day as population. We use the highest number of toads in one record days and the % of camera traps pictures where toads were presents to analyse the effectiveness of lure for attracting ABST.

RESULTS AND DISCUSSIONS.

The highest number of toads congregate in one record day were from low frequency call back (10 toads in February 2023) however in two incidents higher number of frogs seen were higher during sound lure off (Figure 4). Comparison between the mean number of maximum toad present during high frequency and low frequency showed that there is no significant difference between high and low frequency ($t(_{12})=-1.312$, p=0.214). However, comparison between mean number of maximum toad present with lure on and lure off also showed no significant difference ($t(_{19})=0.689$, p=0.499).

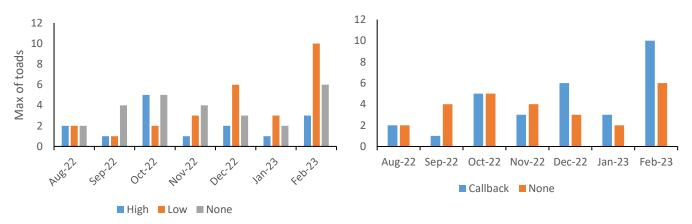
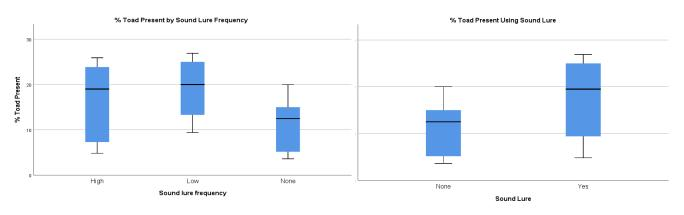


Figure 4. Left: the maximum number of toad present between lure using high frequency and low frequency and no lure. Right: The maximum number of toad present between lure on and lure off.

There is no difference of the mean percentage of toad appearing during sound lure on in high frequency and low frequency (t_{12})=0.682, p=0.508) and toad has a tendency to appear more frequently when sound lure were on compared to no sound lure (Figure 5) however, the differences is not significant (t_{19})=-1.887, p=0.075).



Citations

- Falaschi M, Melotto A, Manenti R, Ficetola GF. 2020. Invasive Species and Amphibian Conservation. Herpetologica 76: 216.
- Licata F, Ficetola GF, Freeman K, Mahasoa RH, Ravololonarivo V, Solofo Niaina Fidy JF, Koto-Jean AB, Nahavitatsara ER, Andreone F, Crottini A. 2019. Abundance, distribution and spread of the invasive Asian toad Duttaphrynus melanostictus in eastern Madagascar. Biological Invasions 21: 1615–1626.
- Louette G. 2012. Use of a native predator for the control of an invasive amphibian. Wildlife Research 39: 271.
- Measey GJ, Vimercati G, de Villiers FA, Mokhatla M, Davies SJ, Thorp CJ, Rebelo AD, Kumschick S. 2016. A global assessment of alien amphibian impacts in a formal framework. Diversity and Distributions 22: 970–981.
- Mo M. 2017. Asian Black-spined Toads (Duttaphrynus melanostictus) in Australia: an invasion worth avoiding. IRCF Reptiles & Amphibians 24: 155–161.
- Moore M, Fidy JFSN, Edmonds D. 2015. The new toad in town: distribution of the Asian toad, Duttaphrynus melanostictus, in the Toamasina area of eastern Madagascar. Tropical Conservation Science 8: 440–455.
- Pettit L, Somaweera R, Kaiser S, Ward-Fear G, Shine R. 2021. The Impact of Invasive Toads (Bufonidae) on Monitor Lizards (Varanidae): An Overview and Prospectus. The Quarterly Review of Biology 96: 105–125.

- Reilly SB, Wogan GOU, Stubbs AL, Arida E, Iskandar DT, McGuire JA. 2017. Toxic toad invasion of Wallacea: A biodiversity hotspot characterized by extraordinary endemism. Global Change Biology 23: 5029–5031.
- Snow N, Witmer G. 2010. American bullfrogs as invasive species: a review of the introduction, subsequent problems, management options, and future directions. p. 86–89.
- Soorae PS. 2020. The first record of the Asian common toad Duttaphrynus melanostictus Schneider, 1799 in Abu Dhabi, United Arab Emirates. BioInvasions Records 9: 10.
- Tingley R, García-Díaz P, Arantes CRR, Cassey P. 2018. Integrating transport pressure data and species distribution models to estimate invasion risk for alien stowaways. Ecography 41: 635–646.
- Trainor CR. 2009. Survey of a population of Black spined Toad Bufo melanostictus in Timor-Leste: confirming identifiation, distribution, abundance, and impacts of an invasive and toxic toads. A report by Charles Darwin University to AusAID, under contract Agreement No. 52294.
- Vences M, Brown JL, Lathrop A, Rosa GM, Cameron A, Crottini A, Dolch R, Edmonds D, Freeman KLM, Glaw F, Grismer LL, Litvinchuk S, Milne MG, Moore M, Solofo JF, Noël J, Nguyen TQ, Ohler A, Randrianantoandro C, Raselimanana AP, van Leeuwen P, Wogan GOU, Ziegler T, Andreone F, Murphy RW. 2017. Tracing a toad invasion: lack of mitochondrial DNA variation, haplotype origins, and potential distribution of introduced Duttaphrynus melanostictus in Madagascar. Amphibia-Reptilia 38: 197– 207.
- Wogan GOU, Stuart BL, Iskandar DT, McGuire JA. 2016. Deep genetic structure and ecological divergence in a widespread human commensal toad. Biology Letters 12: 20150807.