

THE 3RD INTERNATIONAL CONFERENCE On Industrial Engineering and Service Science

Melia Purosani Hotel - Yogyakarta, 1 - 3 September 2015

PROCEEDINGS

<u>PROCEEDINGS</u> Creating Value Through Innovation

Organized by:



Department of Industrial Engineering Institut Teknologi Sepuluh Nopember Universitas Attric Java Yogyakaria

Department or loansteal trigmeeting Universities Algoritory Programme Organized by:

,

Industrial Engineering Department, Institut Teknologi Sepuluh Nopember (ITS) Surabaya and Universitas Atma Jaya Yogyakarta - Indonesia

Supported by: Rajamangala University of Technology Suvarnabhumi (RMUTSB) - Thailand Universitas Islam Indonesia (UII) - Indonesia

ISSN: 2338-7939 @2015

Edited by:

Iwan Vanany Nani Kurniati Dyah Santhi Dewi

©Copyright Department of Industrial Engineering, Institut Teknologi Sepuluh Nopember (ITS)

Cover page

Preface

•

ι.

•

۴

- Welcome Speech from Conference Chair
- Welcome Message from Rector of ITS Surabaya
- Welcome Message from Rector of Universitas Atma Jaya Yogyakarta
- Keynote Speakers
- Industrial Engineering ITS
- Universitas Atma Jaya Yogyakarta

Committee

Conference Sponsor

List of Papers

Industrial Engineering - Decision Making

۱.	Annisaa Novieningtyas and Pri Hermawan. Group Model Building for Policy Making (Case Study: Beef Cattle at West Sumatra)	L
2.	Pri Hermawan, Yuliati Komar and Soehartati Gondhowiardjo. A Network-based Collaborative Decision Making Model in Reducing Cervical Cancer Spread in Indonesia.	13
	Erika Fatma. Development of Sustainable Tuna Processing Industry through System Dynamics Simulation.	20
4.	I Made Ronyastra, I Ketut Gunarta and Udisubakti Ciptomulyono. A Multi Criteria Decision Analysis for Reinvestment Action Portfolio Selection Problem in an Indonesian Real Estate Company	27
5.	Stefanus Eko Wiratno, Effi Latiffianti and Kevin Karmadi Wirawan. Selection of Business Funding Proposals Using Analytical Network Process: A Case Study at a Venture Capital Company	36

Industrial Engineering - Logistics

1.	Farida Pulansari, Dwi Donoriyanto and Iriani. Performance Assessment Mechanism for Reverse Logistics Maturity Implementation toward Sustainable Manufacturing Systems: A Conceptual Framework	42
2.	Adi Budipriyanto, Budisantoso Wirjodirdjo, Nyoman Pujawan and Saut Gurning. Berth Allocation Problem under Uncertainty: A Conceptual Model Using Collaborative Approach	51
3.	Nur Ulfa Hidayatullah and Ali Musyafa. Hazop Study on Fuel Distribution System Based on Anfis Layer of Protection Analysis in Surabaya Installation Group PT Pertamina Tanjung Perak	59
4.	Ardian Rizaldi, Meditya Wasesa and M Noviar Rahman. Yard Cranes Coordination Schemes for Automated Container Terminals: An Agent-Based Approach	66
5.	Meditya Wasesa, M Noviar Rachman, Ardian Rizaldi and M Mashuri. Relocating Multiple- Tenants Logistics Center: Lesson Learned from an Air Cargo Terminal Relocation Project	74
6.	Siti Nurminarsih, Ahmad Rusdiansyah and Nurhadi Siswanto. Inventory Ship Routing Problem (ISRP) Model Considering Port Dwelling Time Information	80
7.	Sonny Sanjaya and Tomy Perdana. Logistics System Model Development on Supply Chain Management of Tomato Commodities for Structured Market	89

Industrial Engineering – Manufacturing system

.

• •

,

•

1.	Wiwin Widiasih, Putu Dana Karningsih and Udisubakti Ciptomulyono. Development of Integrated Model for Managing Risk in Lean Manufacturing Implementation: A Case Study in an Indonesian Manufacturing Company	95
2.	Joko Sulistio and Tri Astuti Rini. A Structural Literature Review on Models and Methods Analysis of Green Supply Chain Management	103
3.	Sri Indrawati and Muhammad Ridwansyah. Manufacturing Continuous Improvement Using Lean Six Sigma: An Iron Ores Industry Case Application	111
4.	Sri Hartini and Udisubakti Ciptomulyono. The Relathionship between Lean and Sustainable Manufacturing on Performance : literature review	117
5.	Maria Anityasari and Aulia Nadia Rachmat. Lesson Learnt from Top-Down Medium Enterprises Selection for Green Industry Pilot Project in Surabaya	126
6	Putu Karningsih, Dewanti Anggrahini and Muhammad Syafi'i, Concurent Engineering Implementation Assesment. Case Study in an Indonesia Manufacturing Company	133
7	Nani Kurniati, Ruey-Huei Yeh and Jong-Jang Lin. Quality Inspection and maintenance: the framework of interaction	140

.

.

Industrial Engineering - Operation management

l .	Suhendi Irawan. The Effect of Choosing a Transportation Vendor and the Performance of Transportation Vendor on the Performance of Shipping Goods to Consumer: A Case Study of DB Schenker Freigh Forwarder	147
2.	Jugkrit Mahoran, Sukanya Wonglakron, Sumalee Namachote and Naruphon Oanwimon. Risk Management of Village Funds in Muang District, Suphanburi Province.	152
3.	Susanto Sudiro and Sha'Ri Mohd Yusof. Managing WIP buffer with combination of feeding materials scenario and conventional control theory of single type of hospital bed production	159
4.	Agung Sutrisno, Indra Gunawan and Stenly Tangkuman. Modified FMEA Model for Acessing the Risk of Maintenance Waste	167
5.	Filemon Yoga Adhisatya, The Jin Ai and Dah-Chuan Gong. Economic Lot Scheduling Problem with Two Imperfect Key Modules	173
6.	Bupe Mwanza and Charles Mbohwa. An Assessment of the Effectiveness of Equipment Maintenance Practices in Public Hospitals.	179
7.	Bupe Mwanza and Charles Mbohwa. Design of a Total Productive Maintenance Model for Effective Implementation: A case study of a Chemical Manufacturing Company	185
8.	Hafid Budiman. Increasing Compressor Reliability with The Weibull Distribution Analysis	194
9.	Paulus Wisnu Anggoro and Baju Bawono. Reverse Engineering Technology in Redesign Process Ceramics: Application for CNN Plate	199
10	Endang Retno Wedowati, Moses Laksono Singgih and I Ketut Gunarta. Integrated Production Planning and Scheduling for Mass Customization in Food Industry: A Conceptual Framework	205
11	. Taufik Djatna and Wenny Dwi Kurniati. A System Analysis and Design for Packaging Design of Powder Shaped Fresheners Based on Kansei Engineering	213
12	. Taufik Djatna and Muhammad Raja Ihsan. A Fuzzy Associative Memory Modeling for Production Equipment Status Assessment	220
13	. Taufik Djatna and Fajar Munichputranto. An Analysis and Design of Mobile Business Intelligence System for Productivity Measurement and Evaluation in Tire Curing Production Line	225

14	I. Sazli Tutur Risyahadi. Scheduling Model of Harvesting Strawberry Considering Product Decay During Storage	231
15	5. Chaterine Alvina Prima Hapsari, Deny Ratna Yuniartha and Ignatius Luddy Indra Purnama. Tour and Break Scheduling for Shift Operators in Hard Disk Drive Manufacturer	239
16	5. Jwannaraksu Phen. An influence of packaging design on customer purchase intention	247
17	7. Dewanti Anggrahini, Putu Dana Kamingsih and Martian Sulistiyono. Managing Quality Risk In A Frozen Shrimp Supply Chain (A Case Study)	251
18	B. Anny Maryani, Sritomo Wignjosoebroto and Sri Gunani Partiwi. A System Dynamics Approach for Modeling Construction Accidents	259
19	9. Naning Aranti Wessiani and Satria Oktaufanus Sarwoko. Risk Analysis of Poultry Feed Production Using Fuzzy FMEA	265
20). Mohamad Faisal Mohamad Sobri, Hawa Hishamuddin, Noraida Azura Md Darom Disruption Recovery for a Single Stage Production-Inventory System with Optimal Safety Stock	OM1
Ind	ustrial Engineering – Operation research	
l.	Wahyuda and Budi Santosa. Dynamic Pricing in Electricity: Research Potential in Indonesia	276
. 2.	Chirag Sancheti, Aditya Balu and Amit Kumar Gupta. Simulation based optimization of productivity using Flexsim	283
3.	Budi Santosa and I Gusti Ngurah Agung Kresna. Simulated Annealing Algorithm to Solve Single Stage Capacitated Warehouse Location Problem (Case Study : PT. Petrokimia Gresik)	289
4.	Yuanita Handayati, Togar Simatupang and Tomy Perdana. Value Co-Creation in Agri-Chains Network: A Hard Agent Based Simulation	298
5.	Budi Santosa and Ade Lia Safitri. Biogeography-based Optimization Algorithm for Single Machine Total Weighted Tardiness Problem	307~
6.	Gilang Almaghribi Sarkara Putra and Rendra Agus Triyono. Proposing a Neural Network Method for Instrumentation and Control Cost Estimation of the EPC Companies Bidding Proposal	313
7.	Sattarpoom Thaiparnit, Baramee Osateerakul and Danupon Kumpanya. Algorithm Design in Leaf Surface Separation by Degree in HSV Color Model and Estimation of Leaf Area by Linear Regression	320
8.	Danupon Kumpanya and Sattarpoom Thaipamit. Parameter Identification of BLDC Motor Model via Metaheuristic Optimization Techniques	326
9.	Sinta Dewi, Imam Baihaqi and Erwin Widodo. Modeling Strategy of Purchasing Consortium to Optimize Total Purchasing Cost Considering the Dynamic Condition of Organization	332
10	. Taufik Djatna and Imam Muharram Alitu. An Application of Association Rule Mining in Total Productive Maintenance Strategy: An Analysis and Modelling for Wooden Door Manufacturing Industry	340
Ind	ustrial Engineering – Product Development	
1.	Yosephine Suharyanti, Subagyo, Nur Aini Masruroh and Indra Bastian. The Scheme of Product Development Process as a Trigger to Product Success: A Theoretical Framework	347
2.	Ishardita Pambudi Tama and Wifqi Azlia. Development of Customer Oriented Product Design Using Kansei Engineering and Kano Model (Case study of Ceramic Souvenir)	355
3.	Taufik Djatna, Luh Putu Wrasiati and Ida Bagus Dharma Yoga Santosa. Balinese	

.

•

, , , ,

٠

Aromatherapy Product Development Based On Kansei Engineering And Customer Personality Type 362

		New Product Development Process for Fashion Industry (Case Study : Hijab Industry)	368
	Inc	lustrial Engineering – Project Management	
	1.	Jeyanthi Ramasamy and Sha'Ri Mohd Yusof. A Literature Review of Subsea Asset Integrity Framework for Project Execution Phase	376
	2.	Baju Bawono and Paulus Wisnu Anggoro. Utilization Of Rapid Prototyping Technology to Improve Quality Souvenir Product	384
	Ind	lustrial Engineering – Supply Chain Engineering	
	1.	Irwan Syahrir, Suparno and Iwan Vanany. Healthcare and Disaster Supply Chain : Literature Review and Future Research	390
	2.	Yudi Fernando and Sofri Yahya. Challenges in Implementing Renewable Energy Supply Chain in Service Economy Era	398
	3.	Araya Uengpaiboonkit. The Marketing's Factors that Effect to Consumers Decisions of Organic Rice in Surin, Thailand	404
	4.	Layung Prasetyanti and Togar Simatupang. Proposed Framework for Service-Dominant-Logic Based Supply Chain	408
	5.	Taufik Djatna and Rohmah Luthfiyanti. An Analysis and Design of Responsive Supply Chain for Pineapple Multi Products SME Based On Digital Business Ecosystem (DBE)	416
•	6.	Erwin Widodo . A Model Reflecting the Impact of Producer Substitution in Dual-Channel Supply-Chain Inventory Policy	423
	7.	Taufik Djatna and Hety Handayani Hidayat. An Optimized Supply Chain Model for Determination of Distribution Center and Inventory Level in A Coconut Water Agro-Industry	430
	8.	Stamet Setio Wigati and The Jin Ai. An Integrated Production System Model for Multi Supplier Single Buyer with Non Conforming Item and Product Warranty	436
	9.	Yoshua Perwira Hartono, Ririn Diar Astanti and The Jin Ai. Enabler to Successful Implementation of Lean Supply Chain in A Book Publisher	443
	10	. Sutrisno and Purnawan Adi Wicaksono. Optimal Strategy for Multi-product Inventory System with Supplier Selection By Using Model Predictive Control	450
	11	. Iwan Vanany, Anny Maryani and Bilqis Amaliah. Blood Traceability System for Indonesian Blood Supply Chain	457
	Ind	ustrial Engineering – Safety & Ergonomic	
	1.	Natalic Carol Skeepers and Charles Mbohwa. A Study on the leadership behaviour, safety leadership and safety performance in the Construction industry in South Africa	464
	2.	Herry Christian Palit and Debora Anne Yang Aysia. The Effect of Pop Musical Tempo during Post Treadmill Exercise Recovery Time	470
	3.	Eko Nurmianto, Udisubakti Ciptomulyono, Suparno and Sudiyono Kromodihardjo. Manual Handling Problem Identification in Mining Industry : the Ergonomic Perspective	475
	4.	Wiyono Sutari, Murni Dwi Astuti, Yusuf Nugroho Doyobekti and Yuvie Mutiarasari. Analysis of Working Posture Effect on Muscular Skeleton Disorder of Operator in Stamp Scraping in Batik Stamp Industry	483
	5.	Rino Andias Anugraha, Wiyono Sutari and Ilma Mufidah, The Design of Working Desk of Batik Scraper by Using the Principles of Ergonomy	488

4. Dyah Santhi Dewi, Bambang Syairudin and Eka Nahdliyatun Nikmah. Risk Management in

•

•

٠

i

:

.

6	Budi Praptono, Yusuf Nugroho Doyo Yekti, I Gede Wisuda Pura and Fransiskus Tatas Dwi Atmadji. Prevention of Musculo Skeletal Disorders of Green Beans Farmer Through Application of Ergonomics in Order to Developing Manual Handling Equipment	496	
7	. Manik Mahachandra, Yassierli and Erdo Garnaby. The effectiveness of in-vehicle peppermint fragrance to maintain car drivers' alertness	500	
8	. Yassierli, Manik Mahachandra and Iftikar Sutalaksana. Fatigue Evaluation of Fuel Truck Drivers	506	
9.	Ayu Bidiawati and Eva Suryani. Improving the Work Position of Worker's Based on Quick Exposure Check Method to Reduce the Risk of Work Related Musculoskeletal Disorders	512	
10	0. Bernadus Kristyanto, Brillianta Budi Nugraha, Anugrah Kusumo P and Kristanto Agung N. Head and Neck Movement: Simulation And Kinematics Analysis	518	
1	I. Ronny Noriyati, Wisnu Rozaaq, Ali Musyafa and Adi Supriyanto. Hazard & Operability Study And Determining Safety Integrity Level On Sulfur Furnace Unit : A Case Study In Fertilizer Industry	525	
12	2. Dyah Santhi Dewi and Tyasiliah Septiana. Workforce Scheduling Considering Physical And Mental Workload: A Case Study Of Domestic Freight Forwarding	531	
Ind	lustrial Engineering – Suporting topics in Industrial Egineering		
١.	Hatma Suryoharyo and Niken Larasati. Sustainable Livelihood Framework As An Approach To Build Community Based Security	539	
2.	Ngurah Wira, Amelia Kurniawati and Umar Yunan. The Design of Best Practice on The Media Transfer Activities and Preservation Based on Knowledge Conversion with SECI Method	546	•
3.	Sri Gunani Partiwi, Elly Agustiani and Anny Maryani. Preparation for Designing Business Strategy of Bamboo Cultivation in Bondowoso	552	
4.	Yosephine Suharyanti and Alva Edy Tontowi. Market Response as a function of Design, Competition, and Socio-political Condition: An Empirical Model	558	
Ser	vice Science – Service Business Design & Strategy		
1.	Tri Ramadhan , Dermawan Wibisono, Reza Ashari Nasution and Santi Novani. Design of Self Service Technology on Passenger Shipping Transportation Service System in Indonesia	566	
2.	Ratna Hidayati and Santi Novani. A Conceptual Complaint Model for Value co-Creation Process	574	
3.	Mikhael Tjhi, Jann Hidajat Tjakraatmadja and Santi Novani. Designing value co-creation process in organic food product distribution Case study in Bandung	579	
4.	Nurtami Prihadi and Santi Novani. Value Co-Creation among Stakeholders in Solo Tourism Development: Service System Science Perspective	591	
5.	Arlavianyssa Pradiva Arru and Santi Novani. Value Co-Creation in Solo Tourism by Using Soft System Dynamics Methodology	601	
6.	Rizki S. Nurfitria and Mursyid H. Basri. Developing Clinical Pathway Model in Public Hospital as Basic Component of Casemix System	609	
7.	Watcharee Phetwong and Krisorn Sawangsire. The Development of Computer Game for Historic Sites Learning in Suphanburi.	617	
8.	Lidia Mayangsari and Santi Novani. Multi-stakeholder Co-Creation Analysis in Smart City Management: An Experience from Bandung	622	

. . . .

.

•

`.

۰ ۲

Service Science – Service Delivery & Operations

•

ŧ

•

:

1.	Imam Djati Widodo and Harwati Sutanto. AR MBA: Linkage Pattern of Visited Tourism Object	628
2.	Liane Okdinawati, Togar M. Simatupang and Yos Sunitiyoso. Value Co-creation Map in Collaborative Transportation	635
3.	Americo Azevedo and Maratus Sholihah. Innovative Costing System Framework in Industrial Product-Service System Environment	642
4.	Iwan Vanany, Udisubakti Ciptomulyono, Muhammad Khoiri, Dody Hartanto and Putri Nur Imani. Willingness to Pay for Surabaya Mass Rapid Transit (SMART) Options	649
Ser	vice Science – Service Quality	
1.	Agus Mansur and Rizky Destiana Hapsari. Analysis of the Public Transportation Service Quality on Trans Jogja Transportation	658
2.	Zya Labiba and Mulih Wijaya. Improvement Quality of Industrial Training Center Through Service Quality Based on Participation Perspective	663
Ser	vice Science – Supporting topics in service science	
1.	Gembong Baskoro. The concept of balancing Higher Education Institution (HEI) organization towards global and regional challenges	670
2.	Samhuri Ikbal Pradana, Amelia Kurniawati and Nia Ambarsari. Knowledge Management System Implementation Readiness Measurement in PDII LIPI Based On People and Organizational Structure Factors	674
	Organizational Structure Factors	0/4

•

•

Proceeding of Industrial Engineering and Service Science, 2015

A System Analysis and Design for Packaging Design of Powder Shaped Fresheners Based on *Kansei* Engineering

Taufik Djatna^a, Wenny Dwi Kurniati^b

^aPostgraduate Program of Agro Industrial Technology, Bogor Agricultural University, Bogor 16680, Indonesia, taulikdjatna@ipb.ac.id

^bGraduate Program of Agro Industrial Technology, Bogor Agricultural University, Bogor 16680, Indonesia, <u>wen-</u> nydk5(<u>agmail.com</u>

ABSTRACT

Natural fresheners such as tea, coffee and chocolate that stimulate the nerve response to more active resulting in fresher effect for the user. Most of tea are processed as powder shaped. Currently tea powder still used the traditional packaging which incompetence with international competitor. To support customer preferences and to improve sales of tea powder product, the packaging design must be attractive. Main contribution of this research were to identify the design element of packaging design, identify packaging design on Kansei words and formulate the new packaging design. Kansei Engineering were useful in creating a new invented product in order to bridge the desired product characteristics for consumer's perception. The process modeling phase for system analysis and design starts from Business Process Model and Notation (BPMN) to get the improvement of packaging functionality, usability and pleasurable. Data and information were acquired by questionnaires. The methods of Kansei words with TF-IDF, and formulation of packaging design with QTT1 approach. The result of this research show that the formulation of new packaging design with eye catching strategy, make the color is green, the image is cup, the typography is custom and the shape is attractive.

Keywords: Kansei Engineering, Packaging design, QTT1, System analysis and design, TF-IDF.

1. Introduction

Customizable designs discriminate competitiveness between companies, enhancing the quality and penetrating customer perception with better and unique products. The problem faced by designer is how to match their product by developing preferred product for generic user or the specific customers' perception. It is an opportunity to make improvements in terms of the appearance of packaging design and packaging quality, thus indirectly will result in increased preference, pleasure and satisfaction of consumers. Nowadays, consumers are stricter to choose the products in terms of demand, needs, and preferences. Development product is a process in company to produce the output products are attractive and favored by customers. Emotions feelings, creativity and innovative aspect are key to improve customer acceptance of products [1].

Packaging design be said to have a starting role that consumers must be passed in the decision to purchase a product. To be able to influence the consumer's decision required a packaging design that is attractive and unique. The design should be able to touch the emotional side of the consumer. Emotional experience in the packaging is produced from seeing or touching the container [2]. Having regard to the emotional side of the consumer to be produced packaging that may affect the interest of potential buyers to purchase the product. One of the methods used to design the packaging of this is to use the *Kansei* Engineering.

Kansei Engineering is defined as a technology that translates for costumer's Kansei (psychological feeling) into design specifications [3]. Kansei Engineering is sometime useful in creating a new invented product. Developing design products through their own concepts. While consumers want their products in accordance with the design feeling, function and price of the consumer.

The exploration of *Kansei* words to beverage packaging design actually is not easy to define, although the data sets get from customer / user respond. After the data construct in form decision tables, the next problem is vagueness to clearly define specific relation for conditional attributes and decision attribute. Beverage packaging design is a unique one because in packaging should consider elements attribute with any information about product and other have functionality as protection [4]. This is a new example of application of *Kansei* Engineering in packaging design of powder shaped freshener. There were three main objectives in this research as follows: (1) identification the design elements of packaging design, (2) identification packaging design on *Kansei*

Copyright © 2015 IESS

Words and (3) formulate the new packaging design. In the future be required quantitative and qualitative formulation for adaptive model of packaging design of powder shaped fresheners.

This paper is constructed as follows the related works for analysis and packaging design system based on KE in Section 2, the described of methodology in Section 3. Section 4 present the result and discussion for application example of proposed method to tea powder packaging design. In section 5, main conclusion are covered.

2. Related Works

System is an integrated set of interoperable elements that working synergistically to perform value-added processing and to satisfy the user with a specified outcome [5]. Every system consists of its inputs, entities, outputs, stakeholders, roles, constrains, etc. that need to be identified. The components that construct system entity are presented in **Figure 1**.

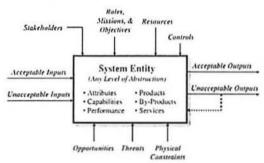


Figure 1. System entity construction (Wasson 2006)

Kansei Engineering (KE) is a technology that translates the Kansei, or images, that consumers have in their minds regarding product designs. Hybrid Kansei Engineering is a type of KE System (KES) by Forward KES and Backward KES to form Hybrid KES. This type of KE enables iterative process from design element to Kansei evaluation. Hybrid KE implementation can be seen in the study of high heel design [6] and in the work of [7]. Method of Kansei Engineering is a method used to identify the psychological aspects of consumers when interacting with products and find the relationship between the feeling and the products [8]. In practice, this method has the characteristic form of words which symbolizes the desire of consumers to the product, which is called Kansei words. The Kansei words into the variables that will be taken into consideration in designing new packaging design.

There are has three types of information designers need to capture the visual system, namely packaging design, descriptions and relationships [9]. Stated in packaging design challenge is whether the characteristic attribute- design element that is able to attract the attention of consumer, and whether packaging is able to perform the function in accordance with its properties [4]. The challenges in the packaging industry show designers generate strongly about it and visualize the product in the form of simple and effective, leaving a positive perception to the consumer or buy other among similar products [10]. The properties of the packaging material and affective perception influence consumer decisions such as hardness, abrasive, softness, smoothness and warm [6] and [10]. There are no effect the form of packaging to the consumer purchasing preferences [11]. The design elements are divided into structural packaging design and graphic surface, again in the top of the form and function, material and completion, branding and typography, image and color [10]. The basic idea is the packaging design set of layers (silos), where each layer has several alternative options (elements) and the state that attribute form elements such as logo design, nutrition and health statement, style (style), picture (image), aroma (flavor) and color [4]. A study of traditional Chinese design food packaging (moon cake) with a focus on elements of text, graphics, color and layout [12]. The visual elements of packaging design is the word, graphics, colors, trademarks, shape, size, texture [13]. Research for wine packaging with design elements, label and typography [14].

3. Methods

3.1. Requirement Analysis and System Modeling

Process requirement analysis defined as first stage assessment in system approach and require to develop a system properness. The aim's in this stage is to define factors in analysis system in overall stakeholder. In this topic, a system or subsystem as it exist within the cooperate stakeholder may be graphically model which show the boundary system and the information used in the system. With analysis and design, the production system that

can improve the efficiency and effectiveness in the system especially in order to produce the packaging design of tea powder by using the *Kansei* engineering method was produced. Analysis and business modeling using BPMN workflow using software such as Sybase Power Designer 16.0 (SAP, 2013). In BPMN processes and sub processes analysis performed in the study in order to obtain an overall process flow.

3.2. Packaging Design Element Identification

Identification of product design is the initial phase to develop the product design. In this paper, we identify the design of tea powder product in order to understand the design elements of tea powder product with collecting samples of tea powder product.

3.3. Packaging Design Element on Kansei Words

In this paper determined the attributes of packaging design based on *Kansei* words in order to obtain correct to design the packaging especially for tea powder. The *Kansei* words were derived from the collecting in some books, journal, internet, etc. Then the KW was extracted and grouping them by using TF-IDF method that is one of the methods of text mining. From this, representative KW were finally chosen and become the strategies of design product based on KW which is answer the first objective in this paper.

TF-IDF stands for term frequency-inverse document frequency, is a statistic method that is intended to reflect how important a word is to a document in a collection. It is a way to score the importance of words (or "terms") in a KW based on how frequently they appear across multiple questionnaires. The following (1) common variant was used in our experiments:

$$w_d = f_{w,x} \times \log\left(\left|D\right| / f_{w,D}\right) \tag{1}$$

Where wd is the weight of the TF-IDF, fw, is the frequency of word w in document d, and D is the number of documents in the text collection. Normalization to unit length is generally applied to the resulting vectors.

3.4. Packaging Design Formulation

Formulation of tea powder packaging design based on KE is obtained as a result of the interaction between product design strategies and design product elements. Once more questionnaire were giving to consumers to evaluate product properties based on strategy product that would have determined before. Semantic differential scales (7 scales) were used here. Scale with the two extremes ranges "not at all" to "very much".

The result of the evaluation were synthesized by using quantification theory type 1 (QTT1) method. By using this method, would get the formulation of packaging design of tea powder and it would answered the second objective of this paper. The QTT1 can be regarded as a method of quantitative and categorical multiple regression analysis method, which allows inclusion of independent variables that are categorical and qualitative in nature. The QTT1 consist of the followings six steps (Lin et al. 2012):

Step1: define the *Kansei* relational model associated with the *Kansei* measurement score of experimental sample with respect to an image word pair. The categorical multiple regression model can be defined as (3):

$$\hat{y}_s^k = \sum_{i=1}^E \sum_{j=1}^{c_i} \beta_{ij} x_{ijs} + \varepsilon$$
⁽²⁾

 \hat{y}_{s}^{k} = the predicted value of criterion variable for the s^{th} product sample on the k^{th} image word.

- *i* = the index of design element
- E = the number of design element
- j =the index of category

 C_i = the number of category of the *i*th design element

- ε = a stochastic variable whose expectation value E(ε)=0
- β_{ij} = the category score of the *j*th style within the *i*th design element

 x_{iis} = the coefficient of the dummy variable

Step 2: calculate the standardized regression coefficients (4) and standardized constant in model (5). The model of categorical multiple regression analysis can be redefined as (3):

$$\hat{y}_{s}^{k} = \sum_{i=1}^{E} \sum_{j=1}^{c_{i}} \beta_{ij}^{*} x_{ijs} + \bar{y}_{s}^{k} \qquad (3)$$
$$\beta_{ij}^{*} = \beta_{ij} - \frac{1}{n} \sum_{j=1}^{c_{i}} \beta_{ij}^{*} x_{ijs} \qquad (4)$$
$$\bar{y}_{s}^{k} = \frac{1}{n} \sum_{j=1}^{c_{i}} y_{s}^{k} \qquad (5)$$

Step 3: Determine the matrix CCR of correlation coefficient of all variables. Step 4: Calculate the multiple correlation coefficient (R) that is regarded as the relational degree of external criterion variable and explanatory variables. Step 5: Calculate the partial correlation coefficients (PCC) of design elements to clarify the relationships between product element and a product image. Step 6: Determine the statistical range of categorical variable which indicates its contribution degree to the prediction model with respect to a given product image.

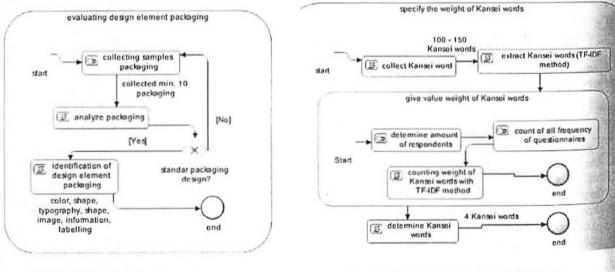
4. Result and Discussion

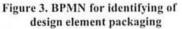
4.1. Requirement Analysis and System Modeling

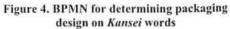
To analyze and to design production system by using *Kansei* engineering on tea powder with to identify of all things that needed in whole system was begin. The system have three stakeholders, there are packaging manager, designer, and R&D manager, there are presented in **Figure 2**.



Finally the Business Process Modeling and Notation (BPMN) that represent all detailed relationship between process, sub process, workflow, stakeholder, and formulation that involved in the system was build. BPMN for the identifying packaging design element, determining packaging design strategies with *Kansei* words and formulating product design is presented in Figure 3, 4 and 5.







determine formulation of new packaging design

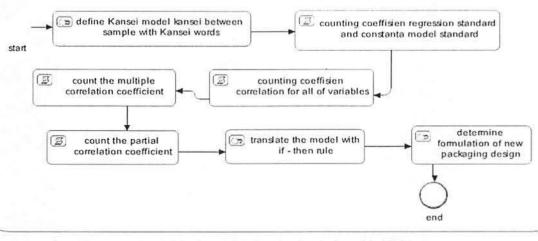


Figure 5. A BPMN for formulating packaging design with QTT 1

4.2. Packaging Design Element Identification

Identify the packaging design of tea powder by collecting 10 tea powder products. The identification of tea powder products is presented in **Table 1**.

Table 1. I	dentification of	packaging	design	tea powder	
------------	------------------	-----------	--------	------------	--

Design also at			Туре	
Design element	1	2	3	4
Color	Red	Yellow	Green	Blue
Image	Cup	Leaf Tea	10000000000000000000000000000000000000	1.
Typography	Custom	Standard	-	(#)
Shape	Attractive	Slim	Robust	

After identify the design element of product, then classify them into their design elements. The result of the classification is presented in **Table 2**.

No samples	X1	X2	X3	X4
1	1	2	2	2
2	2	1	1	2
3	3	2	2	2
4	2	1	1	1
5	4	1	2	3
6	1	2	2	3
7	3	1	2	3
8	2	1	2	2
9	1	2	1	2
10	1	1	2	3

Table 2. Classification of packaging design element

4.3. Packaging Design Element on Kansei Words

The formulation use TF-IDF method on *Kansei* words analysis. Collected 20 questionnaires about *Kansei* words from consumers. In **Table 3**, there are the results of calculation *Kansei* words by using TF-IDF from a hypothetical data of the questioner. The result is showing that the *Kansei* words that have the highest weight is "bright", "modern", "simple", "eye catching". From this result, the strategies for developing the packaging design of tea powder product was determined. Then this result were used for synthesis phase to get the formulation of packaging design of tea powder product.

Kansei words	1	2	3	4	5	6		20	W_d
Bright	0	0	1	0	1	0		1	3.184
Beautiful	0	1	1	1	0	0	18.8.92	1	2.856
Strange	1	0	0	1	0	1	1.1.1	1	3.013
Unique	1	0	1	1	1	0		0	2.432
Colorful	1	1	0	0	1	0		0	3.121
Interesting	1	0	0	0	1	0		0	3.010
Elegant	0	0	1	1	0	1	1222	1	2.856
Trendy	1	0	1	0	1	0	12.2.2	1	3.121
Modern	1	1	0	0	0	1		0	3.183
Simple	0	0	1	0	1	0	(22.2.2.)	1	3.191
Look different	1	0	0	0	0	1		1	2.662
Eye catching	1	0	0	1	0	1	14110	1	3.184

Table 3. The result of calculation KW from questionnaires by using TF-IDF

4.4. Packaging Design Formulation

Collecting the questionnaires for evaluate the existing samples product with design product strategies. These questionnaires involve 10 samples product and 20 respondents. The result of hypothetical data of this questioner is represented in **Table 4**. B-D is bright and dull, MD – TRD is modern and traditional, the S-C is simple and complex, then EC-US is eye catching and unsightly. Software R were deployed on QTT1 analysis to examine the relationship between the four product form elements and four product images.

Table 4.	Evaluating	g sample	es pack	aging c	lesign
and the state of t	and the second	Carlos and the second second second	and the second sec		and the second

No samples	XI	X2	X3	X4	Bright - Dull	Modern - Traditional	Simple - Complex	Eye catching - Unsightly
1	1	2	2	2	4.30	4.60	4.25	4.35
2	2	1	1	2	4.15	3.75	3.65	4.75
3	3	2	2	2	4.50	3.50	3.50	4.65
4	2	1	1	1	4.10	4.25	4.05	4.90
5	4	1	2	3	3.75	4.05	3.35	3.65
6	1	2	2	3	3.35	4.50	3.55	4.00
7	3	1	2	3	3.70	4.80	4.40	4.50
8	2	1	2	2	3.95	3.45	4.95	3.75
9	1	2	1	2	2.95	4.55	4.45	4.85
10	1	1	2	3	4.40	4.40	4.00	4.00

The QTT-1 analysis method computation was generated by using programming in R language and the result was represented in **Table 5**. From the **Table 5** will know instantly the recommendation of developing the combination packaging design on tea powder product. The values in each category show the influence level of tea powder packaging design product. The highest positive value of category score in R^2 was recommended. The design support information of the new packaging design of tea powder is represented in **Table 6**. By implementing this system, the tea powder packaging design formulation was developed.

				e 5. The resul					
		B - D		MD – TRD		S – C		EC – US	
Design	element	Category	PCC	Category	PCC	Category	PCC	Category	PCC
2.		score		score		score		score	
	X11	0.169		0.462		0.399		0.053	
XI	X12	- 0.284	0.215	-0.601	0.774	-0.304	0.603	-0.307	0.950
AI	X13	0.156	0.315	0.109	0.774	-0.014	0.005	0.513	0.2.05
	X14	-0.137		-0.264		-0.657		-0.317	
V2	X21	0.283	0.522	0.111	0.226	0.343	0.627	0.008	0.100
X2	X22	-0.424	0.522	-0.166	0.336	-0.514	0.627	-0.012	0.100
1/2	X31	-0.523	0.630	0.219	0.100	-0.243	0.254	0.532	0.954
X3	X32	0.224	0.630	-0.094	0.480	0.104	0.354	-0.228	0.95
	X41	0.709		0.336		0.239		0.327	
X4	X42	0.286	0.645	-0.157	0.525	0.316	0.632	0.057	0.80
	X43	-0.534		0.112		-0.454		-0.153	-
Constant		3.91	5	4.18	35	4.01	5	4.34	0
R		0.71	6	0.85	52	0.70	1	0.98	3
R ²		0.51	3	0.72	26	0.49	1	0.96	7

Design alamant	X1	X2	X3	X4
Design element —	Color	Image	Typography	Shape
Bright	Blue	Cup	Custom	Attractive
Dull	Yellow	Leaf tea	Standard	Robust
Modern	Red	Cup	Custom	Attractive
Traditional	Yellow	Leaf tea	Standard	Slim
Simple	Red	Cup	Standard	Slim
Complex	Blue	Leaftea	Custom	Robust
Eye catching	Green	Cup	Custom	Attractive
Unsightly	Blue	Leaf tea	Standard	Robust

5. Conclusion and Recommendation

The results of this research show the system consists of three stakeholders there are packaging manager, designer, and R&D manager. The identification of tea powder packaging design, consisted of four design element there are color, image, typography and shape. The design of tea powder packaging design on *Kansei* words fall into four categories of bright, modern, simple, and eye catching. Finally, the formulation of new packaging design of tea powder obtained using KE in which tea powder packaging design with eye catching strategy has the highest R² so that fitted to statistical model, very important and recommended. In order to realize this design in green color, cup-shaped, with customized typography. In the future be required quantitative and qualitative for adaptive model of packaging design of powder shaped fresheners others.

6. References

- Jiao JR, Y Zhang, M Helander. 2006. A Kansei Mining System for Affective Design. Expert Systems with Applications 30, 658 - 673.
- [2] Desmet PMA. 2002. "Designing Emotion". International Journal of Design.
- [3] Nagamachi M. 2008. Perspectives and new trend of Kansei/Affective Engineering. TQM Journal.
- [4] Moskowitz HR, Reisner M, Kawlor Jb , Deliza R (2009). Packaging Research in Food Product Design and Development, Wiley-Blackwell.
- [5] Wasson CS. 2006. System Analysis, Design, and Development: Concepts, Principles and Practices. Canada: John Wiley & Sons, inc.
- [6] Chen J, Wang K, Liang J. 2008. A Hybrid Kansei Design Expert System Using Artificial Intelligence. Ho. T., Zhou, Z. (Eds.). PRICAI 2008. LNAI 5351. pp. 971-976.
- [7] Matsubara Y, Nagamachi M. 1997. Hybrid Kansei Engineering System and Design Support. International J. of Industrial Ergonomics. 19 (2) 81-92.
- [8] Nagamachi M. 2010. Kansei Engineering: Kansei / Affective Engineering (Industrial Innovation). CRC Press.
- [9] Jedlicka W. 2009. Packaging Sustainability Tools, Systems and Strategies for Innovative Package Design. USA, John Wiley and sons.
- [10] Calver G. 2004. What Is Packaging Design, Roto Vision SA.
- Barnes C, Southe C, Henson B. 2003. The Impact of Affective Design of Product Packaging Upon Consumer Purchase Decisions, DPP1 03: ACM 1-58113-652.
- [12] Qing H, Kai Z ,Chen MR. 2012. Packaging Design Research and Analysis Based on Graphic Visual. IPCSIT. Singapore. 28.
- [13] Wang KC, Chen SM. 2007. "Product Form Design Using Anfis-KE Model." IEEE.
- [14] Orth UR, Malkewitz. 2006. Packaging Design Research and Analysis Based on Graphic Visual. International wine business research Monplier.